First Time Login

Mobile Application





Open the application select First Time Login



Fill the Company ID and User ID received via e-mail


from Krungthai with the subject of Welcome to Krungthai Business: Starter Package



Select Agree and click Confirm



Enter Temporary Password click **NEXT**



Create New User ID characters of English alphabets and numbers according to the conditions specified by the system. (This New User ID CANNOT be changed later)

NEXT

click **NEXT**



Read Terms & Conditions









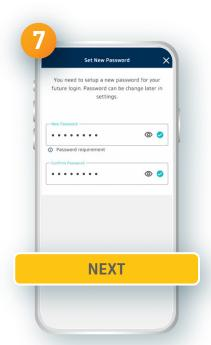




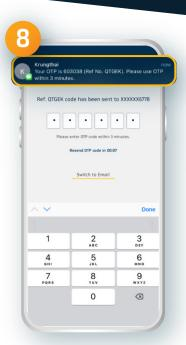
First Time Login

Mobile Application

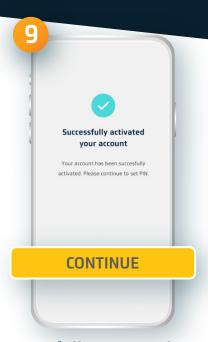




Create New Password according to the conditions specified click **NEXT**



Fill in the OTP received via text message



Successfully activated your account will be shown on the screen, click CONTINUE



Create the Pin code



Enable Touch ID (finger scan) or Enable Face ID (face scan) for the next log in



Successfully logged in to Krungthai Business

^{*} A user can perform the first time login ONLY one time via Krungthai Business application on mobile phone or website http://business.krungthai.com

^{**}The Admin Maker and Admin Approver can ONLY perform the first time login to Krungthai Bussiness application via website http://business.krungthai.com.